

Marathon County, WI

North Central Wisconsin Regional Planning Commission



210 McClellan Street, Suite 210 Wausau, Wisconsin 54403

Contents

Report Parameters	1
Economy Overview	2
Historic & Projected Trends	4
Population Characteristics	8
ndustry Characteristics	10
Business Characteristics	16
Workforce Characteristics	18
Educational Pipeline	25
n-Demand Skills	26



Report Parameters

1 County

55073 Marathon County, WI

Class of Worker

QCEW Employees, Non-QCEW Employees, and Self-Employed

The information in this report pertains to the chosen geographical area.

Economy Overview

135,669

Population (2019)

Population **grew by 536** over the last 5 years and is projected to **grow by 865** over the next 5 years.

78,022

Total Regional Employment

Jobs grew by 2,664 over the last 5 years and are projected to grow by 2,699 over the next 5 years.

\$59.5K

Median Household Income (2018)

Median household income is \$750 below the national median household income of \$60.3K.

Takeaways

- As of 2019 the region's population increased by 0.4% since 2014, growing by 536. Population is expected to increase by 0.6% between 2019 and 2024, adding 865.
- From 2014 to 2019, jobs increased by 3.5% in Marathon County, WI from 75,358 to 78,022. This change fell short of the national growth rate of 7.9% by 4.4%. As the number of jobs increased, the labor force participation rate increased from 66.4% to 67.0% between 2014 and 2019.
- Concerning educational attainment, **16.1% of Marathon County, WI residents possess a Bachelor's Degree** (2.7% below the national average), and **12.5% hold an Associate's Degree** (4.5% above the national average).
- The top three industries in 2019 are Education and Hospitals (Local Government), Restaurants and Other Eating Places, and Dairy Product Manufacturing.

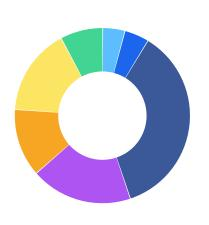
	Population (2019)	Labor Force (2019)	Jobs (2019)	Cost of Living	GRP	Imports	Exports
Region	135,669	73,837	78,022	99.3	\$7.99B	\$10.03B	\$10.29B
NCWRPC	439,469	224,862	228,305	99.4	\$22.63B	\$29.66B	\$28.40B
Wisconsin	5,829,343	3,089,956	3,180,026	100.0	\$339.02B	\$308.87B	\$336.99B

2019 Labor Force Breakdown



Educational Attainment

Concerning educational attainment, **16.1% of Marathon County, WI residents possess a Bachelor's Degree** (2.7% below the national average), and **12.5% hold an Associate's Degree** (4.5% above the national average).



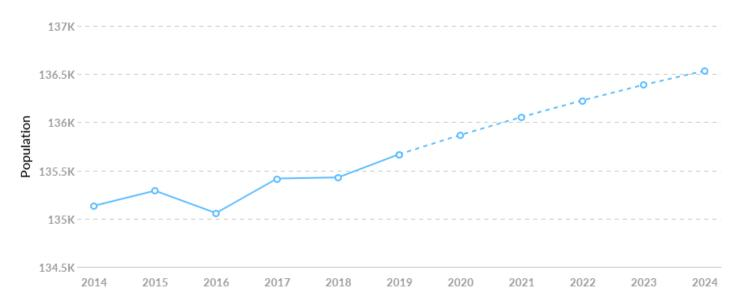
	% of Population	Population
Less Than 9th Grade	4.1%	3,874
9th Grade to 12th Grade	4.5%	4,301
High School Diploma	36.1%	34,230
Some College	18.8%	17,774
Associate's Degree	12.5%	11,881
Bachelor's Degree	16.1%	15,265
Graduate Degree and Higher	7.8%	7,436



Historic & Projected Trends

Population Trends

As of 2019 the region's population increased by 0.4% since 2014, growing by 536. Population is expected to increase by 0.6% between 2019 and 2024, adding 865.

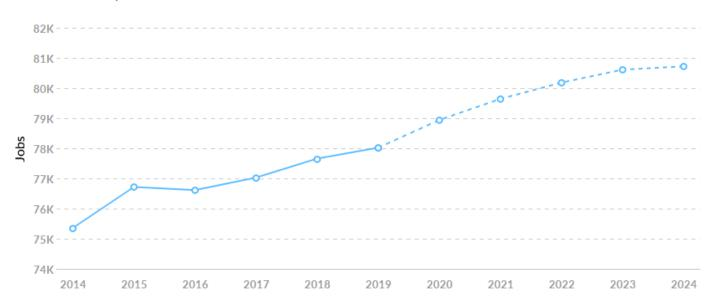


Timeframe	Population
2014	135,133
2015	135,290
2016	135,058
2017	135,416
2018	135,428
2019	135,669
2020	135,868
2021	136,054
2022	136,227
2023	136,388
2024	136,534

...! Emsi Economy Overview

Job Trends

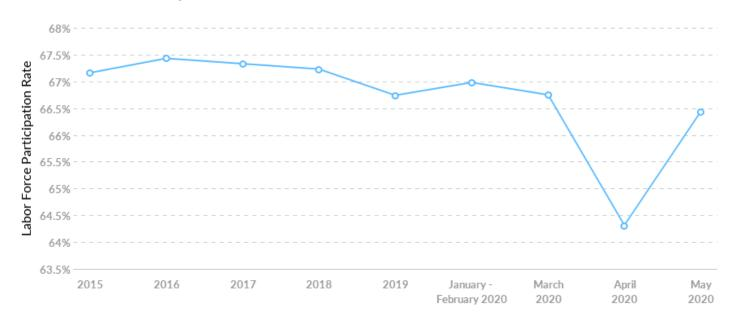
From 2014 to 2019, jobs increased by 3.5% in Marathon County, WI from 75,358 to 78,022. This change fell short of the national growth rate of 7.9% by 4.4%.



Timeframe	Jobs
2014	75,358
2015	76,717
2016	76,614
2017	77,030
2018	77,660
2019	78,022
2020	78,943
2021	79,641
2022	80,183
2023	80,612
2024	80,721

...! Emsi Economy Overview

Labor Force Participation Rate Trends

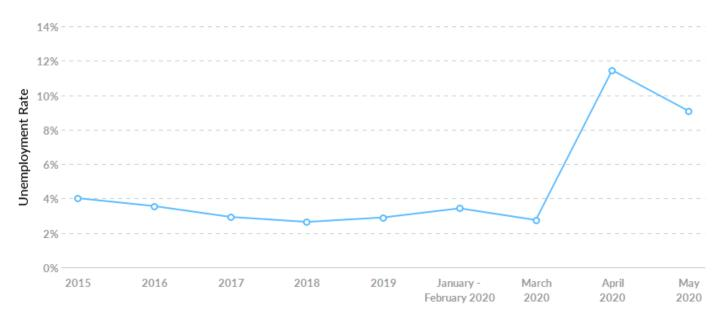


Timeframe	Labor Force Participation Rate
2015	67.16%
2016	67.43%
2017	67.33%
2018	67.23%
2019	66.74%
January - February 2020	66.98%
March 2020	66.75%
April 2020	64.31%
May 2020	66.43%

...! Emsi Economy Overview

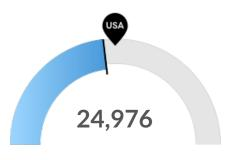
Unemployment Rate Trends

Marathon County, WI had a May 2020 unemployment rate of 9.08%, increasing from 4.02% 5 years before.



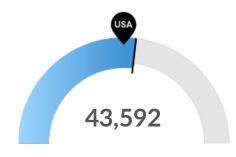
Timeframe	Unemployment Rate
2015	4.02%
2016	3.56%
2017	2.93%
2018	2.64%
2019	2.90%
January - February 2020	3.43%
March 2020	2.75%
April 2020	11.45%
May 2020	9.08%

Population Characteristics



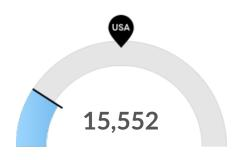
Millennials

Marathon County, WI has 24,976 millennials (ages 25-39). The national average for an area this size is 27,842.



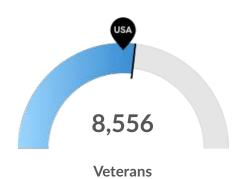
Retiring Soon

Retirement risk is high in Marathon County, WI. The national average for an area this size is 39,202 people 55 or older, while there are 43,592 here.



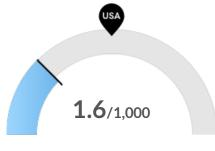
Racial Diversity

Racial diversity is low in Marathon County, WI. The national average for an area this size is 53,655 racially diverse people, while there are 15,552 here.



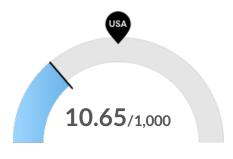
Marathon County, WI has 8,556 veterans. The national average for

an area this size is 7.704.



Violent Crime

Marathon County, WI has 1.6 violent crimes per 1,000 people. The national rate is 3.87 per 1,000 people.

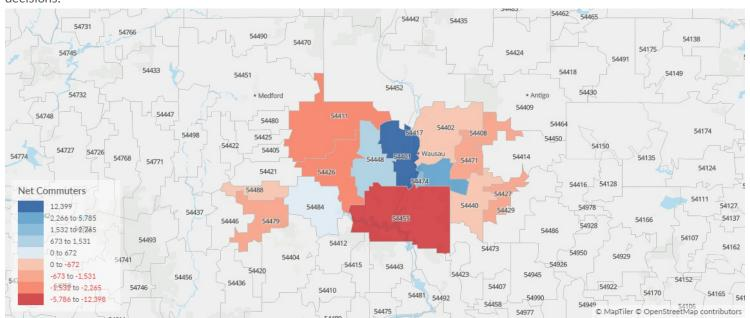


Property Crime

Marathon County, WI has 10.65 property crimes per 1,000 people. The national rate is 22.98 per 1,000 people.

Place of Work vs Place of Residence

Understanding where talent in Marathon County, WI currently works compared to where talent lives can help you optimize site decisions.



	2019	
Name	Employment	Z

ZIP	Name	2019 Employmen
54401	Wausau, WI (in Marath	29,588
54476	Schofield, WI (in Marath	13,915
54403	Wausau, WI (in Marath	10,544
54455	Mosinee, WI (in Marath	5,617
54474	Rothschild, WI (in Mara	4,589

Where Talent Works

Where Talent Lives

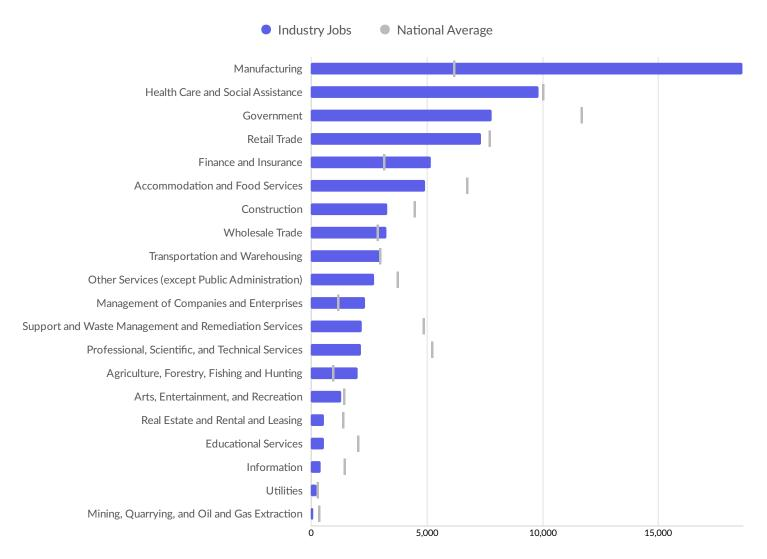
ZIP	Name	Workers
54401	Wausau, WI (in Marath	17,189
54476	Schofield, WI (in Marath	11,649
54455	Mosinee, WI (in Marath	11,403
54403	Wausau, WI (in Marath	10,796
54411	Athens, WI (in Maratho	2,992

2040



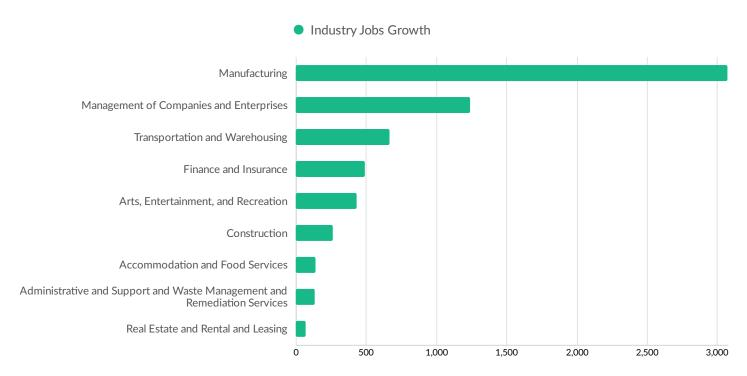
Industry Characteristics

Largest Industries



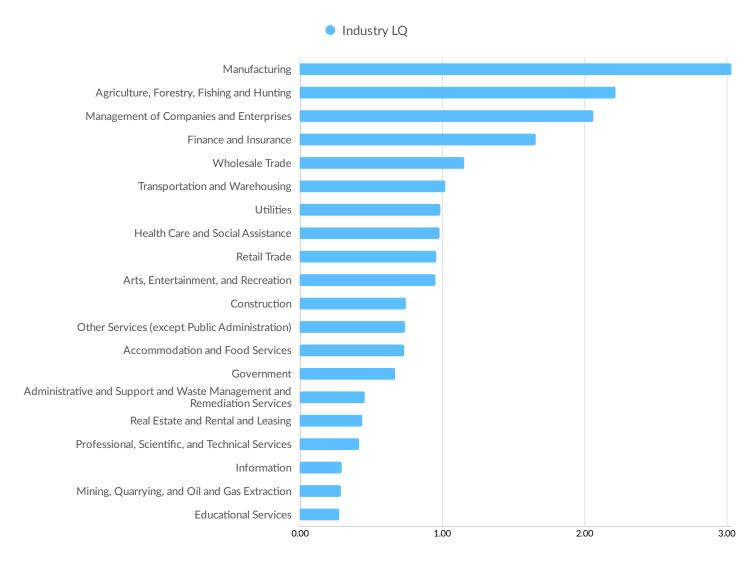


Top Growing Industries





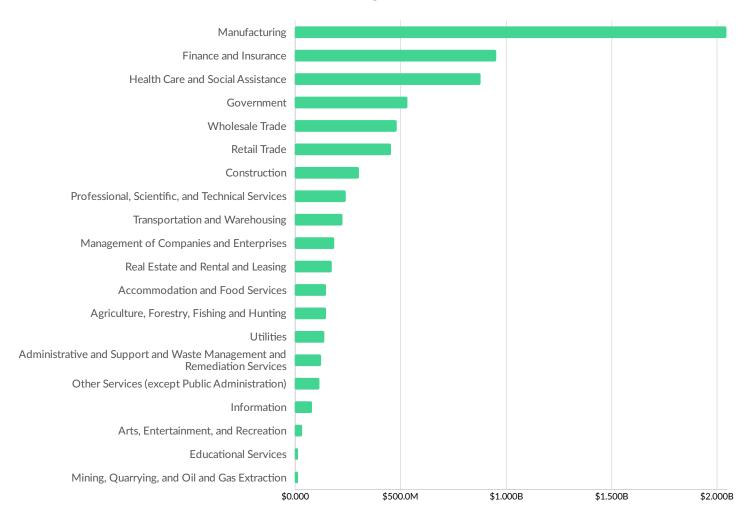
Top Industry LQ





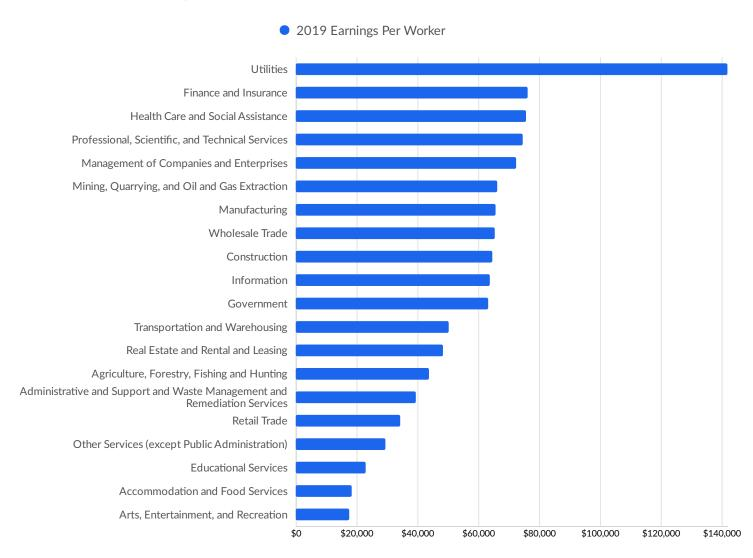
Top Industry GRP





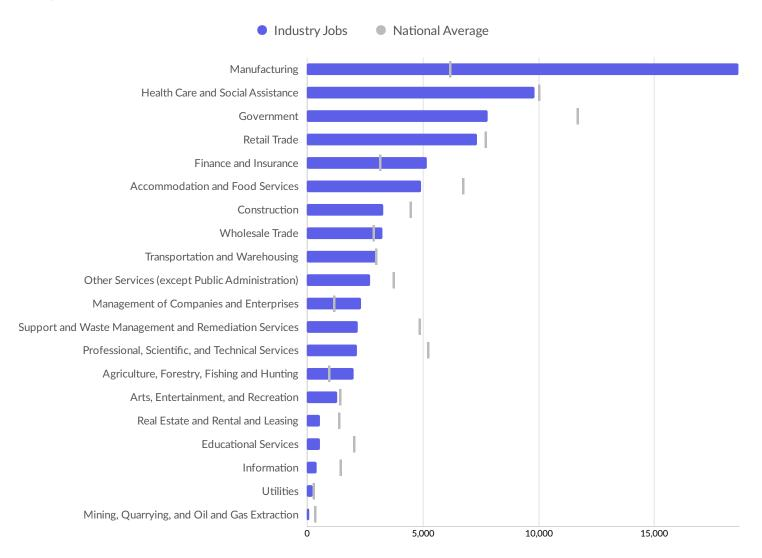


Top Industry Earnings





Largest Industries





Business Characteristics

13,570 Companies Employ Your Workers

Online profiles for your workers mention 13,570 companies as employers, with the top 10 appearing below. In the last 12 months, 2,208 companies in Marathon County, WI posted job postings, with the top 10 appearing below.

Top Companies	Profiles	Top Companies Posting	Unique Postings
Aspirus Wausau Hospital, Inc.	1,360	Aspirus Wausau Hospital, Inc.	1,208
Marshfield Clinic	809	Marshfield Clinic	574
Greenheck Fan Corporation	551	Remedy Intelligent Staffing	428
Liberty Mutual Insurance Comp	465	HealthCare Employment Netwo	420
Wausau School District	453	Platinum Supplemental Insuranc	417
Foot Locker, Inc.	405	Eatstreet	284
University of Wisconsin Stevens	380	Roehl Transport, Inc.	234
Sentry Insurance	363	NurseFly	221
UnitedHealth Group Incorporate	355	Foot Locker, Inc.	209
Ministry Health Care, Inc.	349	Forward Service Corporation	189

Business Size

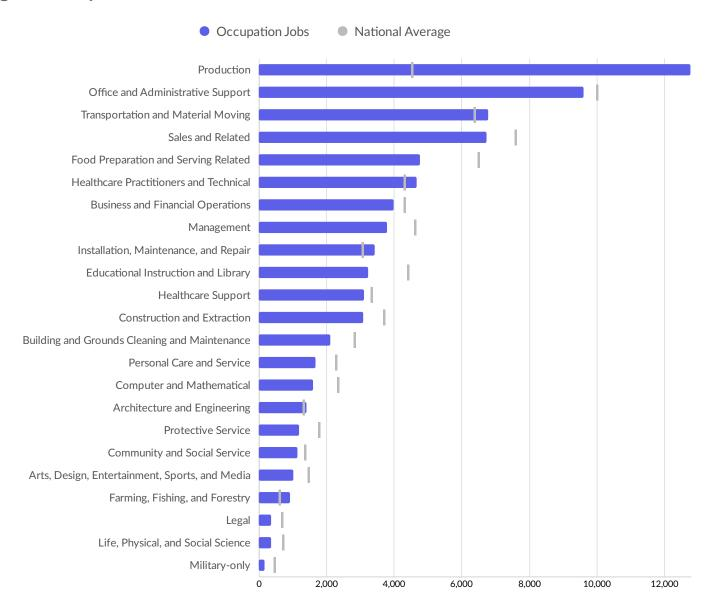


^{*}Business Data by DatabaseUSA.com is third-party data provided by Emsi to its customers as a convenience, and Emsi does not endorse or warrant its accuracy or consistency with other published Emsi data. In most cases, the Business Count will not match total companies with profiles on the summary tab.



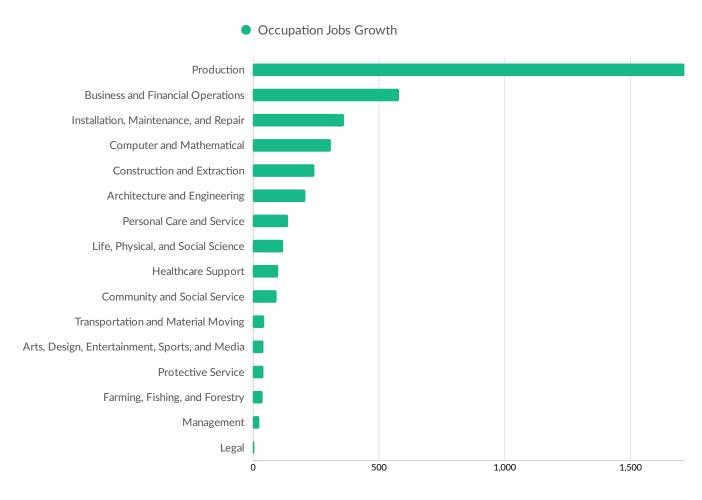
Workforce Characteristics

Largest Occupations



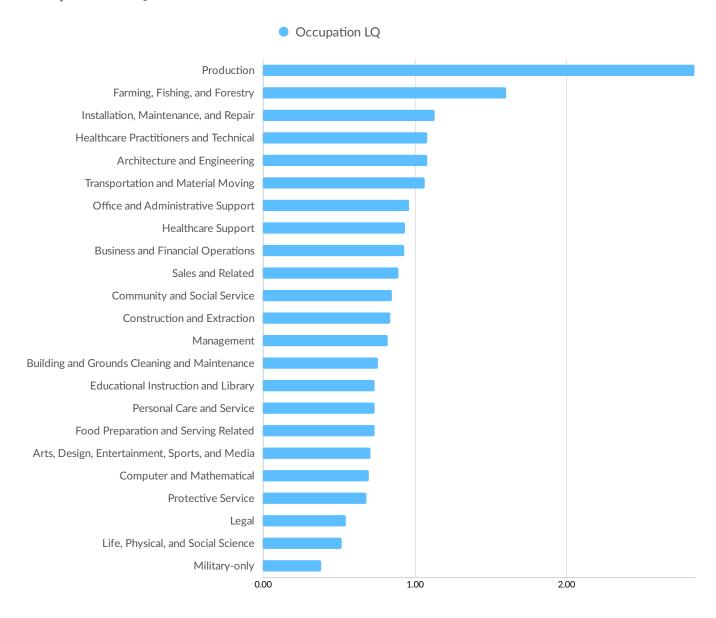


Top Growing Occupations





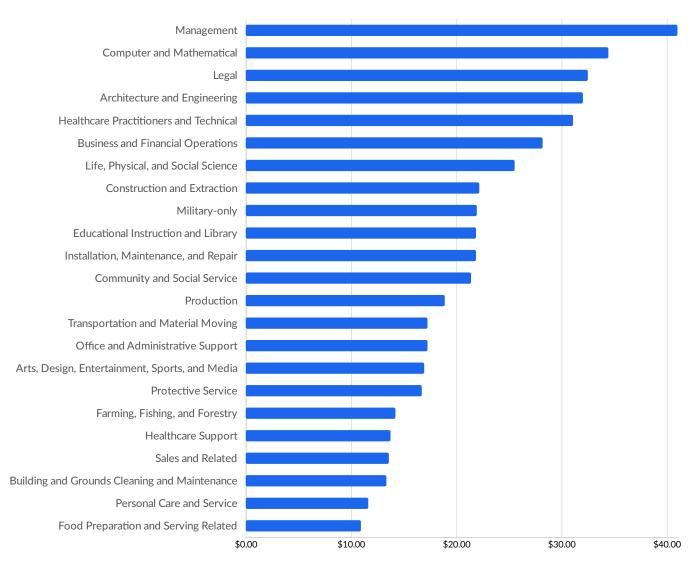
Top Occupation LQ





Top Occupation Earnings

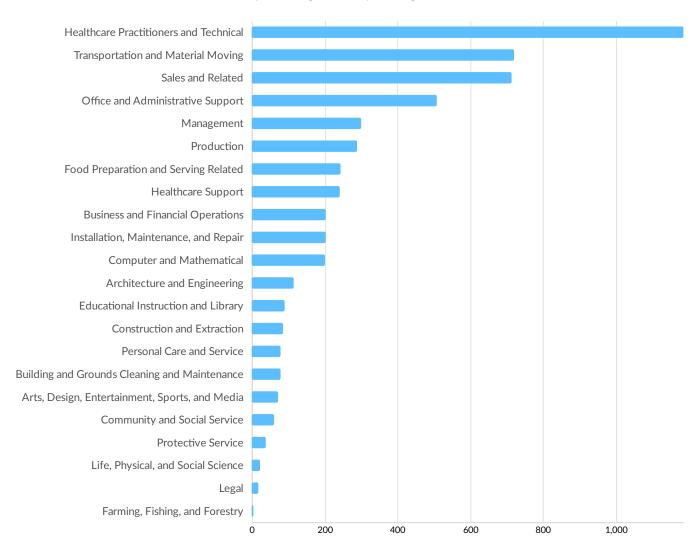
2019 Median Hourly Earnings



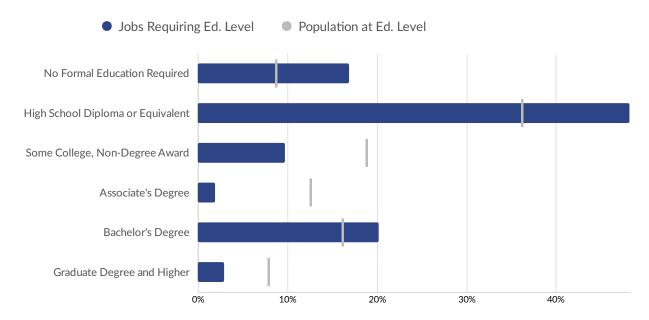


Top Posted Occupations

Unique Average Monthly Postings

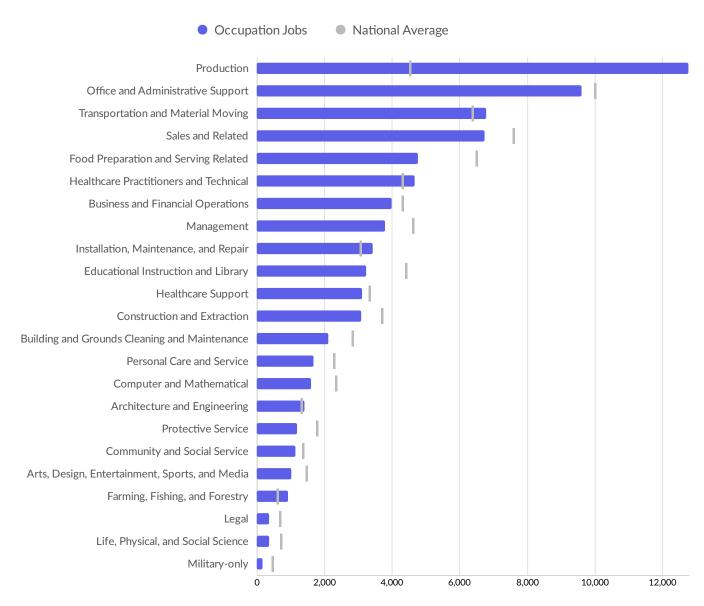


Underemployment





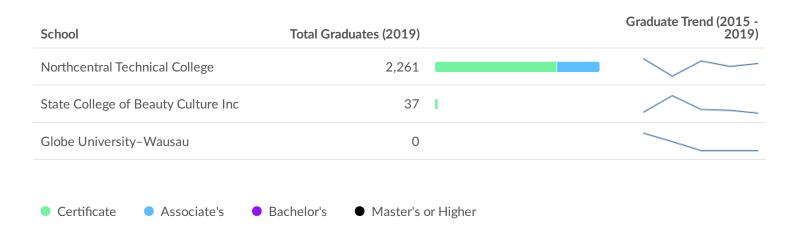
Largest Occupations





Educational Pipeline

In 2019, there were 2,298 graduates in Marathon County, WI. This pipeline has shrunk by 7% over the last 5 years. The highest share of these graduates come from Nursing Assistant/Aide and Patient Care Assistant/Aide, Welding Technology/Welder, and Emergency Medical Technology/Technician (EMT Paramedic).





In-Demand Skills

