




Forest County, WI

North Central Wisconsin Regional Planning Commission



210 McClellan Street, Suite 210 Wausau, Wisconsin 54403

Contents

Report Parameters	. 1
Economy Overview	. 2
Unemployment by Demographics	. 4
Historic & Projected Trends	. 8
Population Characteristics	12
Inbound and Outbound Migration	14
Industry Characteristics	16
Business Characteristics	20
Workforce Characteristics	22
Educational Pipeline	27
In-Demand Skills	28



Report Parameters

1 County

55041 Forest County, WI

Class of Worker

QCEW Employees, Non-QCEW Employees, and Self-Employed

The information in this report pertains to the chosen geographical area.



Economy Overview

9.050

Population (2021)

Population grew by 10 over the last 5 years and is projected to grow by 504 over the next 5 vears.

3.342

Total Regional Employment

Jobs decreased by 283 over the last 5 years and are projected to decrease by 41 over the next 5 vears.

\$45.5K

Median Household Income (2019)

Median household income is \$17.3K below the national median household income of \$62.8K.

Takeaways

- As of 2021 the region's population increased by 0.1% since 2016, growing by 10. Population is expected to increase by 5.6% between 2021 and 2026, adding 504.
- From 2016 to 2021, jobs declined by 7.8% in Forest County, WI from 3,625 to 3,342. This change fell short of the national growth rate of 0.7% by 8.5%. As the number of jobs declined, the labor force participation rate decreased from 54.5% to 54.1% between 2016 and 2021.
- Concerning educational attainment, 10.3% of Forest County, WI residents possess a Bachelor's Degree (10.0% below the national average), and 13.1% hold an Associate's Degree (4.4% above the national average).
- The top three industries in 2021 are Local Government, Excluding Education and Hospitals, Education and Hospitals (Local Government), and Restaurants and Other Eating Places.

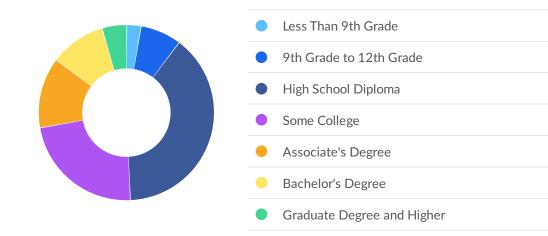
	Population (2021)	Labor Force (2021)	Jobs (2021)	Cost of Living	GRP	Imports	Exports
Region	9,050	3,916	3,342	99.1	\$303.09M	\$652.37M	\$562.44M
NCWRPC	442,118	224,156	219,837	99.7	\$23.27B	\$30.68B	\$28.86B
Wisconsin	5,862,467	3,124,751	3,092,982	100.3	\$350.81B	\$326.32B	\$348.63B

Dec 2021 Labor Force Breakdown



Educational Attainment

Concerning educational attainment, **10.3% of Forest County, WI residents possess a Bachelor's Degree** (10.0% below the national average), and **13.1% hold an Associate's Degree** (4.4% above the national average).



Population

174

497

2,561

1,506

858

674

298

% of Population

2.6%

7.6%

39.0%

22.9%

13.1%

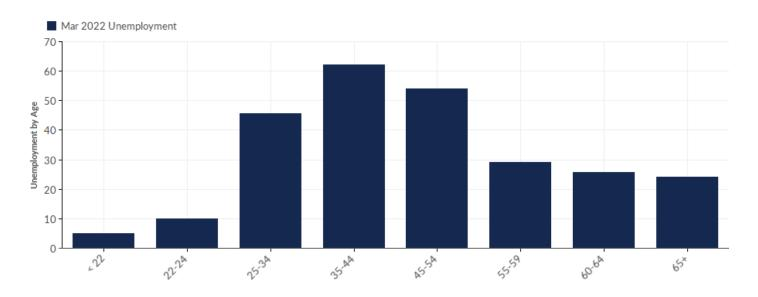
10.3%

4.5%



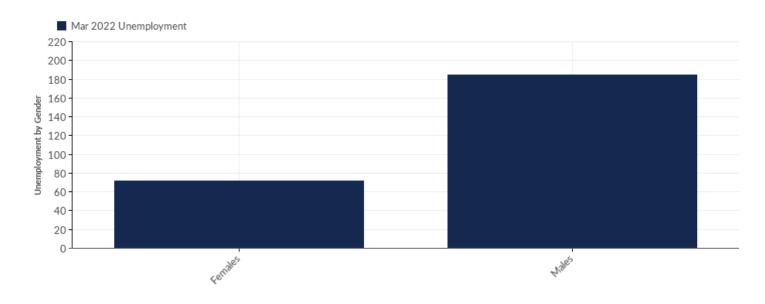
Unemployment by Demographics

Unemployment by Age



Age	Une	mployment (Mar 2022)	% of Unemployed
< 22		5	1.95%
22-24		10	3.91%
25-34		46	17.97%
35-44		62	24.22%
45-54		54	21.09%
55-59		29	11.33%
60-64		26	10.16%
65+		24	9.38%
	Total	256	100.00%

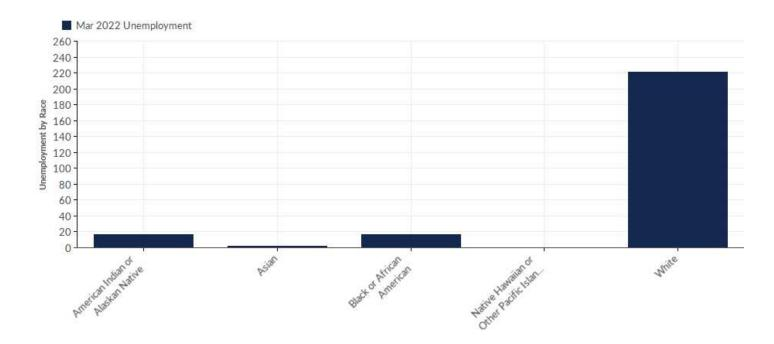
Unemployment by Gender



Gender	Unem (N	ployment ⁄lar 2022)	% of Unemployed
Females		72	28.13%
Males		184	71.88%
	Total	256	100.00%

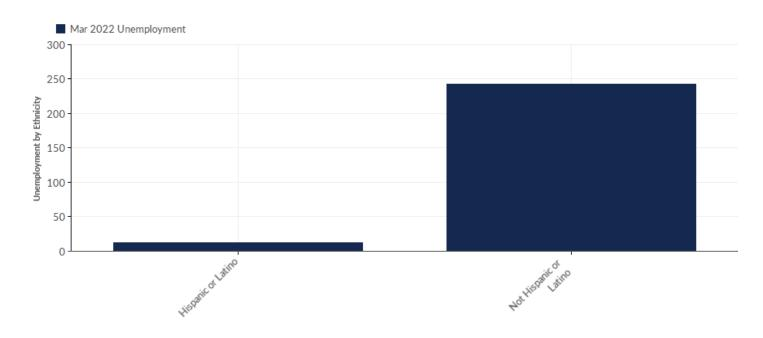
...! Emsi Economy Overview

Unemployment by Race



Race	Un	employment (Mar 2022)	% of Unemployed
American Indian or Alaskan Native		17	6.64%
Asian		2	0.78%
Black or African American		17	6.64%
Native Hawaiian or Other Pacific Islander		0	0.00%
White		221	86.33%
	Total	256	100.00%

Unemployment by Ethnicity



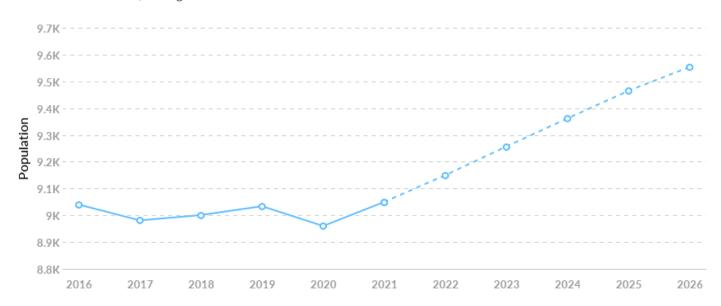
Ethnicity	Une	employment (Mar 2022)	% of Unemployed
Hispanic or Latino		13	5.08%
Not Hispanic or Latino		243	94.92%
	Total	256	100.00%



Historic & Projected Trends

Population Trends

As of 2021 the region's population **increased by 0.1%** since 2016, growing by 10. Population is expected to **increase by 5.6%** between 2021 and 2026, adding 504.

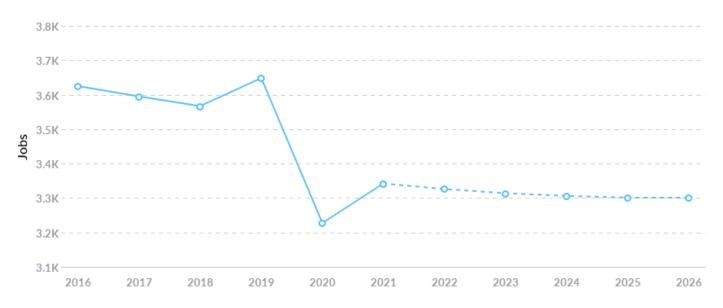


Timeframe	Population
2016	9,040
2017	8,981
2018	9,001
2019	9,034
2020	8,960
2021	9,050
2022	9,150
2023	9,257
2024	9,362
2025	9,465
2026	9,554

. I Emsi Economy Overview

Job Trends

From 2016 to 2021, jobs declined by 7.8% in Forest County, WI from 3,625 to 3,342. This change fell short of the national growth rate of 0.7% by 8.5%.



Timeframe	Jobs
2016	3,625
2017	3,595
2018	3,567
2019	3,648
2020	3,227
2021	3,342
2022	3,326
2023	3,314
2024	3,306
2025	3,301
2026	3,301

... Emsi Economy Overview

Labor Force Participation Rate Trends



Timeframe	Labor Force Participation Rate
2017	56.10%
2018	55.11%
2019	55.64%
2020	54.58%
2021	54.69%
January 2022	54.95%
February 2022	55.50%
March 2022	55.39%

... Emsi Economy Overview

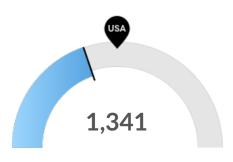
Unemployment Rate Trends

Forest County, WI had a March 2022 unemployment rate of 6.33%, increasing from 5.01% 5 years before.



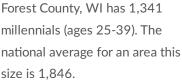
Timeframe	Unemployment Rate
2017	5.01%
2018	4.76%
2019	4.92%
2020	12.64%
2021	6.69%
January 2022	5.93%
February 2022	6.51%
March 2022	6.33%

Population Characteristics



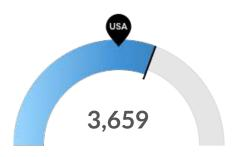
Millennials

Forest County, WI has 1,341 millennials (ages 25-39). The national average for an area this size is 1,846.



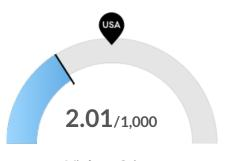


Forest County, WI has 685 veterans. The national average for an area this size is 502.



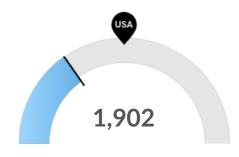
Retiring Soon

Retirement risk is high in Forest County, WI. The national average for an area this size is 2,667 people 55 or older, while there are 3,659 here.



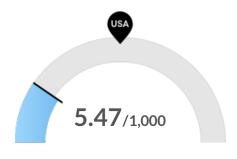
Violent Crime

Forest County, WI has 2.01 violent crimes per 1,000 people. The national rate is 3.62 per 1,000 people.



Racial Diversity

Racial diversity is low in Forest County, WI. The national average for an area this size is 3,609 racially diverse people, while there are 1,902 here.

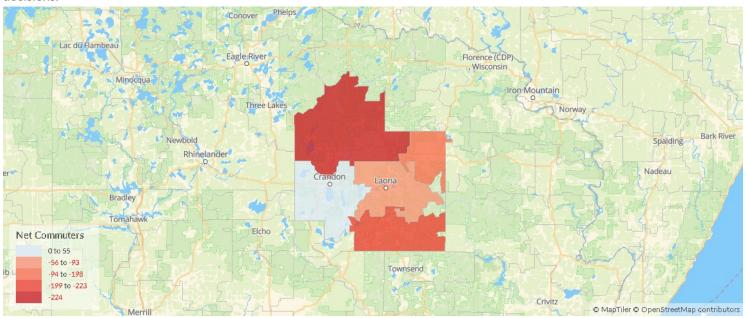


Property Crime

Forest County, WI has 5.47 property crimes per 1,000 people. The national rate is 17.91 per 1,000 people.

Place of Work vs Place of Residence

Understanding where talent in Forest County, WI currently works compared to where talent lives can help you optimize site decisions.



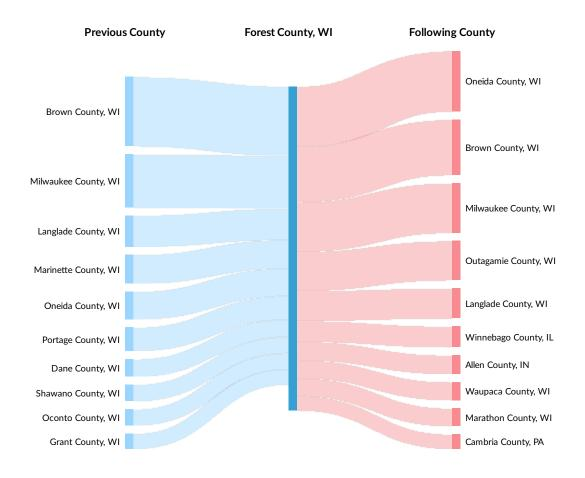
	Where Talent Works			Where Talent Lives	
ZIP	Name	2021 Employment	ZIP	Name	2021 Workers
54520	Crandon, WI (in Forest c	1,639	54520	Crandon, WI (in Forest c	1,609
54541	Laona, WI (in Forest cou	575	54566	Wabeno, WI (in Forest c	745
54566	Wabeno, WI (in Forest c	546	54541	Laona, WI (in Forest cou	631
54511	Argonne, WI (in Forest	388	54511	Argonne, WI (in Forest	612
54103	Armstrong Creek, WI (in	194	54103	Armstrong Creek, WI (in	289



Inbound and Outbound Migration

The table below analyzes past and current residents of Forest County, WI. The left column shows residents of other counties migrating to Forest County, WI. The right column shows residents migrating from Forest County, WI to other counties.

As of 2019, 30 people have migrated from Brown County, WI to Forest County, WI. In the same year, 27 people left Forest County, WI migrating to Oneida County, WI. The total Net Migration for Forest County, WI in 2019 was 10.



Top Previous Counties	Migrations
Brown County, WI	30
Milwaukee County, WI	23
Langlade County, WI	14
Marinette County, WI	13
Oneida County, WI	12
Portage County, WI	10

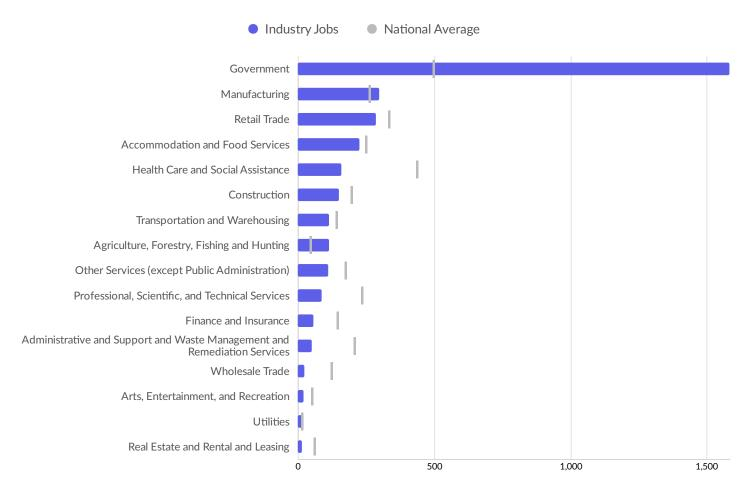
.II Emsi Economy Overview

Top Previous Counties	Migrations
Dane County, WI	8
Shawano County, WI	7
Oconto County, WI	7
Grant County, WI	7
Outagamie County, WI	6
Waukesha County, WI	5
Marathon County, WI	5
Rock County, WI	5
Rusk County, WI	5
Top Following Counties	Migrations
Oneida County, WI	27
Brown County, WI	24
Milwaukee County, WI	22
Outagamie County, WI	17
Langlade County, WI	13
Winnebago County, IL	9
Allen County, IN	8
Waupaca County, WI	8
Marathon County, WI	8
Cambria County, PA	6
Dodge County, WI	6
DuPage County, IL	6
Williamson County, IL	5
Lee County, FL	5
Kendall County, IL	5



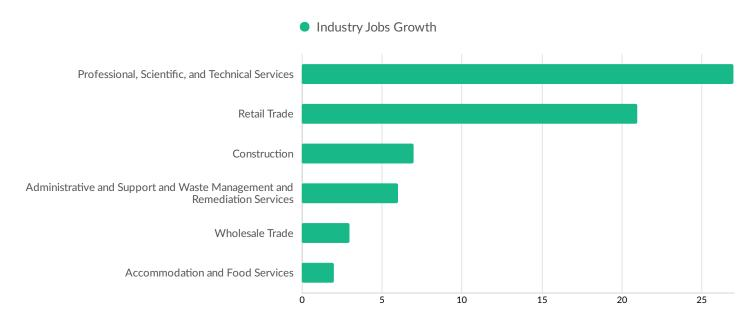
Industry Characteristics

Largest Industries

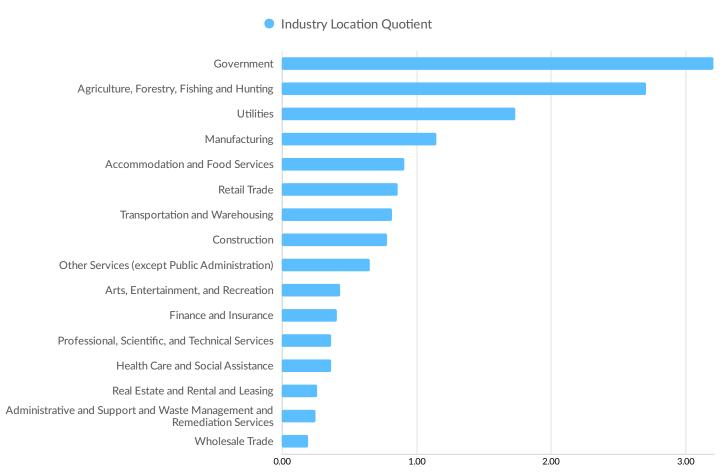




Top Growing Industries

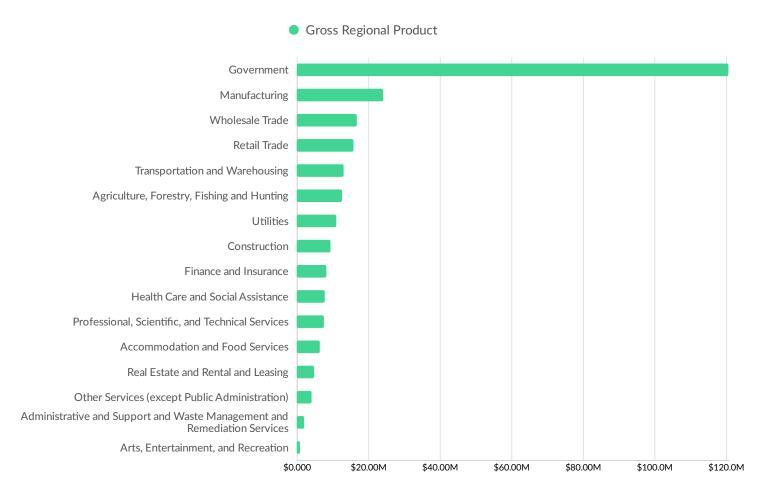


Top Industry Location Quotient



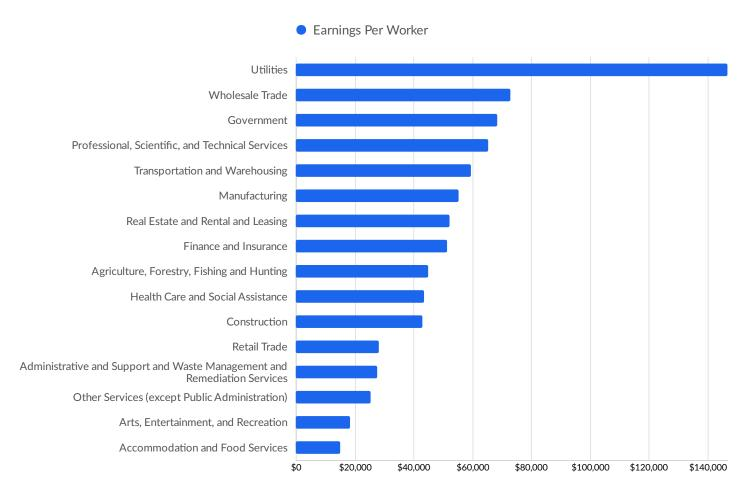


Top Industry GRP





Top Industry Earnings



Business Characteristics

307 Companies Employ Your Workers

Online profiles for your workers mention 307 companies as employers, with the top 10 appearing below. In the last 12 months, 52 companies in Forest County, WI posted job postings, with the top 10 appearing below.

Top Companies	Profiles	Top Companies Posting	Unique Postings
Forest County Potawatomie Leg	41	C.R. England	24
School District Of Crandon	23	Dollar General	16
Potawatomi Hotel & Casino	14	Forest Service	14
Forest Service	12	Attic Correctional Services	7
Ministry Health Care	12	Associated Bank	5
One Prospect Technologies	8	Dollar Tree	5
Forest County	7	Family Dollar	5
Northern Lake Service	7	HCR ManorCare	5
Cleereman Industries	6	Potawatomi Bingo Casino	5
Forbes	6	County Of Forest	4

Business Size

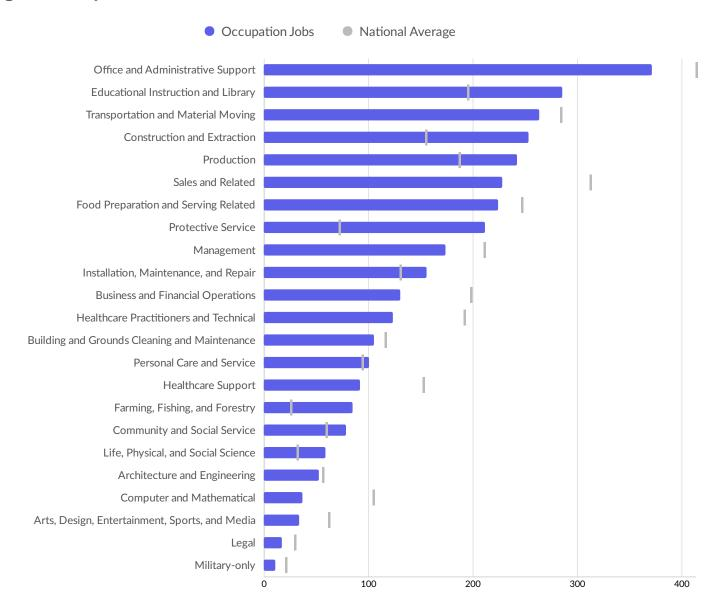


^{*}Business Data by DatabaseUSA.com is third-party data provided by Emsi to its customers as a convenience, and Emsi does not endorse or warrant its accuracy or consistency with other published Emsi data. In most cases, the Business Count will not match total companies with profiles on the summary tab.



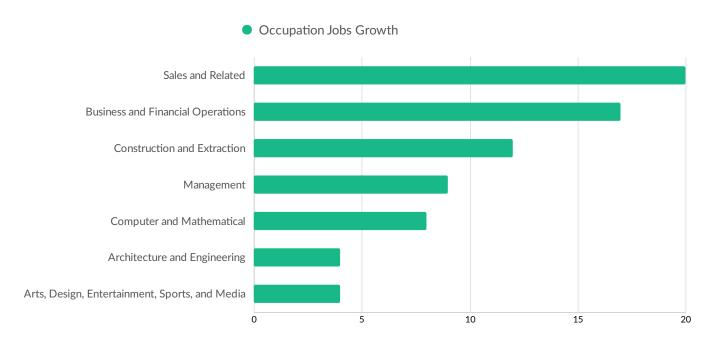
Workforce Characteristics

Largest Occupations





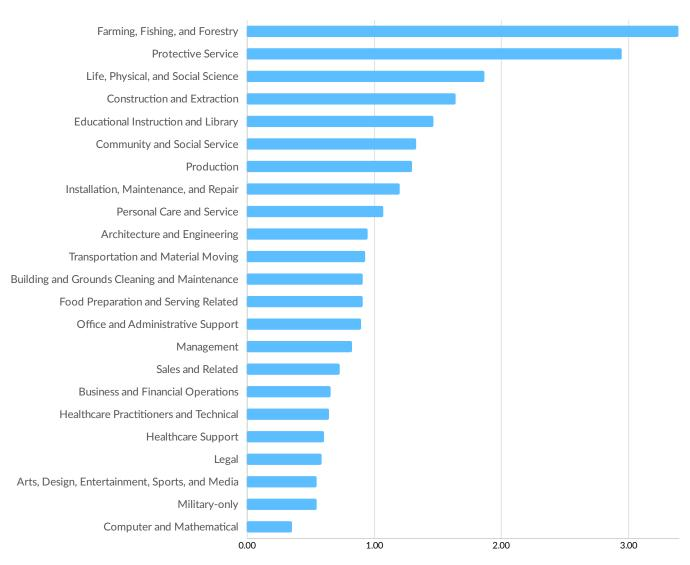
Top Growing Occupations





Top Occupation Location Quotient

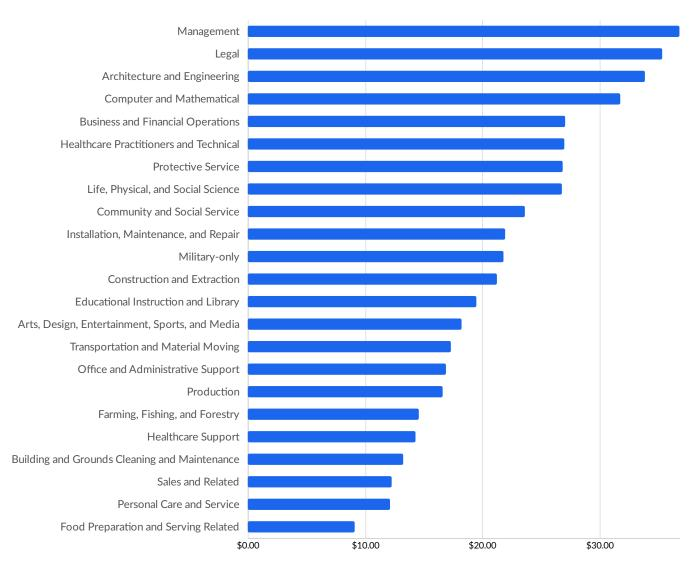
Occupation Location Quotient





Top Occupation Earnings

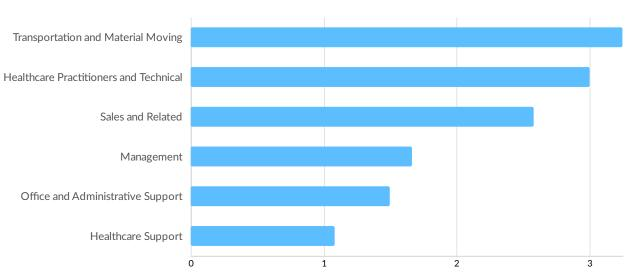




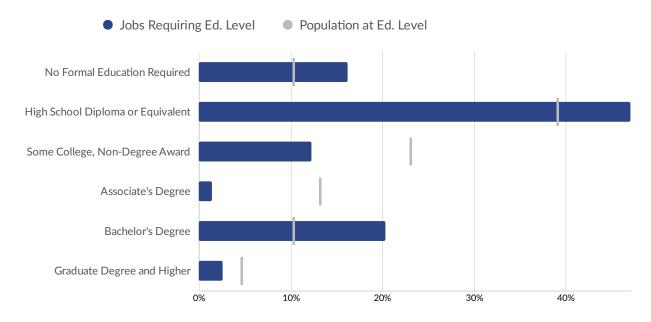


Top Posted Occupations





Underemployment





Educational Pipeline

Over the last 5 years, no schools in Forest County, WI produced graduates.

In-Demand Skills

